مجلة العلوم الإنسانية والتطبيقية - Journal of Humanitarian and Applied Sciences ( معامل التأثير العربي شهادة رقم: 472 - 2020) - (معامل التأثير العربي شهادة رقم: 472 - 2020) ( رقم الإيداع المحلي 95 / 2020) - كلية الآداب والعلوم قصر الأخيار - جـامعة المرقب

JHAS

Volume 8 – Issue 15

المجلد 8 العدد 15

# **Base Isolation Frameworks (Methods and Objectives)**

# Tarek Muftah D. Gnefeda, Aldukali Salem I. Almselati, Nagi Salem Ali Tueger

High Institute For Comprehensive Professions-Tripoli Corresponding Emails: t73libya@yahoo.com , douka.ukm@gmail.com, n\_eltwijer@yahoo.com

Received: 07/03/2023	Accepted:14/03/2023

# المستخلص:

يعد تخميد الأساسات أحد أكثر الإجراءات المعترف بما على نطاق واسع للتحكم الأساسي لحماية المباني من الزلازل. حيث تؤدي هذه التقنيات إلى امتصاص الطاقة الناتجة عن قوة الزلازل. توسع أداة تخميد الأساسات تزيد من عمر المنشأ وتقلل من تأثير الحركة نتيجة الزلازل وتم في هده الورقة مناقشة أنظمة تخميد الأساسات وأنواعها والغرض منها وأساسياتها ومعاييرها الأولية.

# ABSTRACT

Base damping is one of the most broadly acknowledged procedures of underlying control to shield structures areas of earthquakes. It is acquainted with decouple the structure from possibly harming seismic tremor movement forestalling the superstructure engrossing the quake energy. The instrument of the base damping expands the normal time of the general design, and diminishes its speed increase reaction to seismic movement. In this paper, base damping systems, their types, purpose, basics, and primary criteria were discussed. **Keywords**: *Damping, earthquakes, Methods* 

### **1.1 Introduction**

Base damping frameworks have turned into a significant innovation to upgrade dependability of a primary framework during a seismic tremor. As of now, Base Disengagement likewise alluded as Seismic Disconnection (SI), is the most encouraging strategy to decrease the impacts of the serious quakes. The SI innovation is as yet viewed as new; subsequently, its utilization is restricted, and can be used around the world. Notwithstanding the significant aftereffects of the hypothetical and exploratory examination, is certified adequacy was affirmed by the ideal exhibitions of the confined designs struck by the extreme seismic tremors in Japan in 1995 (3).

Typically, a structure is upheld straightforwardly on its establishments, and having a fixedbase is said. At the point when base separation is utilized, unique underlying orientation are embedded between the lower part of the structure and its establishment. Seismic detachment orientation are primary joints that are introduced between a construction and its establishment support segments. The intention is to limit the harm brought about by huge horizontal removals saw during quakes. These headings are not exceptionally firm in the even course, so they decrease the crucial recurrence of vibration of a structure.

Sadly, the base disengagement approach can't generally be applied to retrofit the current designs. The probability of its application principally depends on upon the genuine setup of the current old designs, especially when their development has been continuously altered with the extension of sporadic parts.

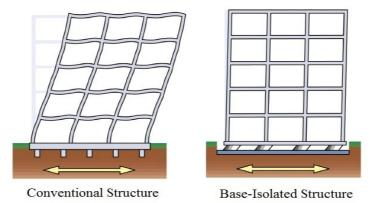
مجلة العلوم الإنسانية والتطبيقية - Journal of Humanitarian and Applied Sciences ( رقم الإيداع المحلي 95 / 2020) - (9087 -2706 :ISSN) - (معامل التأثير العربي شهادة رقم: 472 - 2020) كلية الآداب والعلوم قصر الأخيار - جـامعة المرقب



Volume 8 – Issue 15	المجلد 8 العدد 15

What's more, the retrofitting works expected by the usage of the base disengagement frameworks may be incredibly expensive. For instance, habitually the floors at ground level are irregularly associated over a colossal region and eventually they lay straightforwardly on the dirt. Thus, the utilization of a base seclusion framework requires the development of another floor and another establishment. Of course, when the base confinement framework can be sensibly associated under the establishment level, it guarantees an exceptionally successful seismic execution. The fitting segregating framework can be straightforwardly connected with the genuine seismic limit of the ongoing construction. Thus, no invigorating works of the construction are expected over the secluding connection point. On a basic level the seismic execution, dependent upon the trademark time frame, can be intended to endure any degree of seismic power. Practically speaking, the plan limits rely upon the sidelong removals that the construction can go through under the seismic powers.

Assuming the earthquake has frequencies with high energy that match the normal frequencies of the structure, it will make the structure sway brutally together as one with the seismic tremor recurrence. In any case, on the off chance that the regular recurrence of the structure can be changed to a frequency that does not coincide with that of earthquakes, the building is less likely to fail.



### Figure1: correlation of base-confined and traditional designs

### **1.2 THE IDEA OF BASE DETACHMENT**

The fundamental element of the base segregation innovation is that it brings adaptability into the association between the design and the establishment. As well as permitting flat development, the damping's are frequently intended to ingest energy and in this way add damping to the framework. This aides in additional decreasing the seismic reaction of the structure. In the severe sense, the design (i.e., a structure or an extension) is isolated from its establishment. The term base segregation, is becoming superseded with seismic seclusion these days, demonstrating that occasionally the division is some put over the base. For example, in an extension the superstructure may be isolated from base segments. In another sense, the term seismic detachment is more exact anyway in that the construction is isolated from the impacts of tremor (Banovic & others, 2018).

In light of everything, in a tremor, the ground moves and it is this ground development which makes a huge piece of the damage structures. A plane flying over a quake isn't impacted.



Volume 8 – Issue 15

المجلد 8 العدد 15

Thusly, the standard is clear. separate the design beginning from the earliest stage. The ground will move; nonetheless, the structure won't move. The fundamental way a construction can be supported under gravity is to lay on the ground. Disengagement conflicts with this essential plan essential (Banovic & others, 2018).

Along these lines, no one has tackled the issues related with amazing seclusion frameworks and they are most likely not going to be addressed soon. In the interim, seismic quakes are making harm structures. These frameworks work to give a split the difference between association with the ground to oppose gravity and parcel beginning starting from the earliest stage oppose seismic excitation.

Base disconnection falls into an overall class of latent energy scattering, which likewise remembers for structure damping. In-structure damping is added by damping gadgets inside the construction to disperse energy however doesn't allow base dislodging.

# **1.3 LOADS INFLUENCING DESIGNS**

The assurance of the heaps following up on a construction is a complicated issue. The idea of the heaps fluctuates basically with the building plan, the materials, and the area of the construction. Stacking conditions on a similar design might change every now and then, or may change quickly with time.

Loads are generally characterized into two general gatherings: dead loads and live loads. Dead loads (DL) are basically steady during the existence of the design and regularly comprise of the heaviness of the underlying components. Then again, live loads (LL).such as the heaviness of tenants, snow and vehicles. normally differ extraordinarily the sizes of these heaps are not known with extraordinary exactness and the plan values should rely upon the expected utilization of the construction.

In primary examination two sorts of burdens are by and large utilized: 1) disseminated loads that demonstration over a surface area.(most loads are circulated or treated thusly), and 2) concentrated loads that are single powers acting over a generally little region.

# **1.4 EARTHQUAKE CHARACTERISTICS**

A tremor is abrupt ground development brought about by the unexpected arrival of energy put away in rocks. Tremors happen when such a lot of pressure develops in the stones that the stones break. The energy is communicated by seismic waves. Quakes can be little to such an extent that they go totally inconspicuous, or so huge that it can require a very long time for a locale to recuperate.

The decrease in speed increase reaction when the period is extended is a consequence of the qualities of seismic tremor movements. Regardless of the way that we for the most part approach underlying model utilizing quake removals or speed increases, the speed features the impacts of confinement best. The energy input from a seismic tremor is relative to the speed squared.

# **1.5 HISTORY OF BASE DAMPING**

Regardless of the principal licenses for base detachment were in the 1800's, and instances of base segregation were guaranteed in the midst of the mid 1900's (for example Tokyo



 Volume 8 – Issue 15
 المجلد 8 العدد 15

 Incomparable Housing), it was the 1970's before base confinement moved into the standard underlying designing. Disconnection has been utilized on spans from the mid 1970's and structures from the last part of the 1970's.

Base confinement is one of the most useful assets of seismic tremor designing relating to the aloof primary vibration control advancements. It is intended to empower a structure or non-building construction to endure a possibly wrecking seismic effect through a legitimate introductory plan or ensuing changes. Now and again, utilization of base disconnection can work on the design's seismic execution and its significantly.

The lead elastic bearing (LRB) was created in the 1970's and this allowed the adaptability and damping to be incorporated into a solitary unit. About that time the principal applications involving elastic layers for separation were developed. These headings had the drawback of insignificant damping and were not adequately firm to oppose the heaps.

Progressions in elastic innovation in the mid 1980's lead to new elastic mixtures which were named "high damping elastic" (HDR). These mixtures conveyed direction that had a high inflexibility at low shear strains anyway a decreased unbending nature at higher strain levels. The primary structure and scaffold applications in the U.S. during the 1980's utilized either LRBs or HDR framework (Taywade and Others, 2015).

The sliding direction involved lined up with LRBs or HDR framework in a few early exercises, customarily to help light fragments, for instance, steps. Sliding layers were not utilized alone as the separation framework. In spite of the fact that they have huge degrees of damping, they don't have a restoring force. A design on sliding orientation would probably wind up in a substitute region after a seismic quake and continue to disjoin under consequential convulsions.

### 2.1 BASE DAMPING

Base segregation, likewise alluded as seismic base seclusion or base disconnection framework, is a champion among the most pervasive strategies for supporting a construction against tremors. It is a social occasion of helper parts which should fundamentally decouple a superstructure from its foundation laying on a shaking ground; subsequently, getting a structure or non-building design's uprightness (Naeim & Others, 1999).

Structures answer quake ground shaking in various ways. At the point when the powers on a structure or the removals of the structure surpass specific cutoff points, harm is caused in various structures and to various degrees. Assuming a fragile structure is intended to answer flexibly with no malleability, it might fizzle when the ground movement incites a power that is more extreme than the structure strength. Then again, assuming the structure is intended to have pliable way of behaving, it will actually want however can in any case climate extreme ground shaking without disappointment.

As referenced over, a few choices to stay away from huge harm in structures major areas of strength for in shaking are:

1. To give the structure absurdly high strength (which may not be monetarily legitimized).

2. To plan the structure to have an ordinary (monetarily reasonable) strength following harm safe standards; for this situation notwithstanding the seismic power being bigger than the

مجلة العلوم الإنسانية والتطبيقية - Journal of Humanitarian and Applied Sciences ( معامل التأثير العربي شهادة رقم: 472 - 2020) - (رقم الإيداع المحلي 95 / 2020) - (908 - 2706) - (معامل التأثير العربي شهادة رقم: 472 - 2020) كلية الآداب والعلوم قصر الأخيار - جـ امعة المرقب



المجلد 8 العدد 15

structure strength harm will be insignificant and confined exclusively to effectively replaceable conciliatory parts.

3. To modify the structure's qualities through outside mediation with the end goal that even areas of strength for in shaking the interest is not exactly the plan strength of the structure and its parts.

# 2.2 BASE DAMPING DEVELOPED

Volume 8 – Issue 15

Base segregation is a different underlying model strategy applied to structures and extensions situated in serious seismic regions. Many designs are being worked by utilizing this strategy, while numerous others are in the plan stage or under development. Practically every one of the completed structures and those under development use elastic disengagement direction in the seclusion framework.

Lead elastic base damping's contain three fundamental fragments - a lead fitting, elastic, and steel, which are generally placed in layers (Naeim & Others, 1999).

Elastic: The elastic enables adaptability to distort and return to its unique position. Close to the furthest limit of a tremor, on the off chance that a structure has not returned to its unique position, the elastic layer will gradually bring it back. This might require months, however it will return to its unique position.

Lead: The lead was picked as a result of its plastic property, while it could disfigure with the development of the shake, it will get back to its unique shape, and it is prepared for moving customarily without losing quality. In the midst of a tremor, the active energy of the shudder is ingested into heat energy as the lead is twisted.

Steel: Utilized layers of steel with the elastic means the bearing can move in flat heading however is exceptionally firm in vertical course.

Base seclusion is a different underlying model procedure applied to structures and extensions situated in extreme seismic regions. Many designs are being worked by utilizing this strategy, while numerous others are in the plan stage or under development. Practically every one of the completed structures and those under development use elastic segregation direction in the disengagement framework.

Lead elastic base damping's contain three fundamental fragments - a lead fitting, elastic, and steel, which are generally placed in layers (Naeim & Others, 1999).

Elastic: The elastic empowers adaptability to twist and return to its unique position. Close to the furthest limit of a quake, in the event that a structure has not returned to its unique position, the elastic layer will gradually bring it back. This might require months, yet it will return to its unique position.

Lead: The lead was picked due to its plastic property, while it could misshape with the development of the shake, it will get back to its unique shape, and it is prepared for moving customarily without losing quality. In the midst of a tremor, the active energy of the shake is ingested into heat energy as the lead is contorted.

مجلة العلوم الإنسانية والتطبيقية - Journal of Humanitarian and Applied Sciences ( معامل التأثير العربي شهادة رقم: 472 - 2020) - ( رقم الإيداع المحلي 95 / 2020) - ( رقم الإيداع المحلي 95 / 2020) - 2020) كلية الآداب والعلوم قصر الأخيار - جـامعة المرقب



المجلد 8 العدد 15

Steel: Utilized layers of steel with the elastic means the bearing can move in flat heading yet is exceptionally firm in vertical course.

### 2.3 APPROACHES FOR BASE DAMPING SYSTEM

Volume 8 – Issue 15

In the order of underlying control, base segregation is a latent control method. To achieve the execution of base confinement, uninvolved gadgets, including dampers and damping, can be joined into the designs. The disengagement framework gives the equal versatility and the damping significant for viable confinement, and develops the legitimate firmness that is expected for the help load (Naeim & Others, 1999) and the base-detached building. Speed increase is diminished as the base confinement framework decline the structure's regular period, which is the time expected for to move away and afterward return to its unique situation during free vibration. The characterization of common damping (Naeim & Others, 1999).

### 2.4 SORTS OF BASE DAMPING

Many sorts of detachment have been proposed and created as portrayed in the accompanying areas:

### 2.4.1 ELASTOMERIC BASE DAMPING SYSTEMS

Elastomeric course are molded of even layers of manufactured elastic in flimsy layers reinforced between steel plates. The steel plates hold the elastic layers back from swelling consequently the bearing can support higher vertical burdens with simply little misshapenings. Under sidelong loads, the bearing is adaptable (Naeim & Others, 1999).

The elastic in the structure seismic damping (lead elastic bearing), goes about as a spring. It is extremely delicate horizontally yet exceptionally firm upward. The high upward firmness is accomplished by having slight layers of elastic built up by steel shims. These two qualities permit the damping to move horizontally with somewhat low firmness yet convey huge hub load because of their high upward solidness. The lead center gives damping by misshaping plastically when the damping moves horizontally during a tremor.

Plain elastomeric course give adaptability yet no vital damping. Methodologies used to defeat these shortfalls consolidate lead focuses in the bearing.



Figure 2: Elastomeric Bearing

### 2.4.1.1 LOW-DAMPING ELASTIC BEARING

In this sort of elastic direction are utilized related to beneficial damping gadgets, for example, gooey dampers, steel bars, frictional contraptions, and whatnot. The elastomeric utilized as a

مجلة العلوم الإنسانية والتطبيقية - Journal of Humanitarian and Applied Sciences ( معامل التأثير العربي شهادة رقم: 472 - 2020) ( رقم الإيداع المحلي 95 / 2020) - (908 - 276) ( رقم الإيداع المحلي 95 / 2020) - كلية الآداب والعلوم قصر الأخيار - جامعة المرقب



Volume 8 – Issue 15	المجلد 8 العدد 15

piece of course might be normal elastic or neoprene. The damping have two thick steel endplates and many dainty steel shims. The elastic bearing contains layers of 5-20 mm thick elastic, vulcanized between steel shims. The elastic layers give the bearing its by and large low shear solidness in the even plane while the steel plates control the upward firmness moreover decide the most outrageous vertical burden, that can be applied securely. The steel plates additionally forestall the swelling of the elastic, (Naeim & Others, 1999).

A standard elastic block can be effortlessly compacted and sheared due to its biaxial delicateness. A covered elastic bearing can be effortlessly sheared, yet its high upward firmness permits it to help a weighty construction like a structure.




Figure 3: Elastic bearing and its shear twisting

# 2.4.1.2 HIGH DAMPING ELASTIC BEARINGS

High damping elastic orientation are great for seismic seclusion. They are upward firm, equipped for supporting vertical gravity loads, while being along the side adaptable, able to do permitting enormous level removals. Basically, the structure is permitted to stay fixed while the ground moves this way and that during a tremor, The HDRB heading are adaptable and have energy ingestion capacity. The elastic orientation seclusion framework part of the way reflects and halfway retains a portion of the seismic tremor input energy. Critical decreases in underlying and non-primary harm can likewise be achieved using elastic heading seismic separation.

Damping proportions range somewhere near 8% to 20% of basic. The shear modulus of highdamping elastomers, regularly runs between 0.34 MPa and 1.40 MPa. The material is nonlinear at shear strains under 20% and shows higher firmness and damping, which limits the response under wind burden and low-level seismic burden.

Over the scope of 20-120% shear strain, the modulus is low and predictable. At large shear strains, the modulus and energy dispersal increment. This expansion in firmness and damping at large strains can be taken advantage of to deliver a framework that is solidified for the low information, is truly adaptable at configuration level information, and can oblige relocations under surprising info levels that outperform configuration levels (Naeim & Others, 1999).

مجلة العلوم الإنسانية والتطبيقية - Journal of Humanitarian and Applied Sciences ( رقم الإيداع المحلي 95 / 2020) - (ISSN: 2706- 9087) - (رقم الإيداع المحلي 95 / 2020) - (تقم الإيداع المرقب كلية الآداب والعلوم قصر الأخيار - جمعة المرقب



Volume 8 – Issue 15	المجلد 8 العدد 15

# 2.4.1.3 LEAD-PLUG BEARINGS

Lead-plug elastic orientation were created in New Zealand in 1975. The arrangement of leadplug elastic course is in a general sense equivalent to that of low-damping normal elastic orientation. there are three principal pieces of hardware layers of steel plates, elastic layers and lead center (Naeim & Others, 1999).

A lead elastic bearing is a lot bigger covered bearing produced from layers of elastic which are sandwiched along with layers of steel and in the bearing there will be a strong lead "plug." Top and lower part of the LRB is fitted with steel plates, which are utilized to join bearing to working through its establishment. Lead elastic orientation are planned such that the bearing is firm areas of strength for and vertical heading and adaptable in flat course. Lead, embedded as focus of LRB, disseminates the energy of seismic tremor, and the elastic, built up with steel plates, helps in giving solidness, upholds structure and disconnects vibrations.

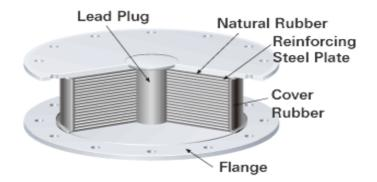


Figure 4: Components of Lead-plug elastic bearing

# 2.4.2 SLIDING BASE DAMPING SYSTEMS

Sliding damping works in light of the guideline of grinding. The lower the erosion coefficient, the less the shear is communicated. In sliding damping, two unadulterated level tempered steel plates, or a circular surface and an explained contact slider slide over one another during the tremor excitation. For commencement of sliding the power of invigorating power should be more than frictional power of damping. Thus during seismic tremor excitation, the recurrence of which isn't consonant, the damping removal is of stick-slip nature.

A sliding base detachment framework is viewed as a less requesting framework and, besides, the fundamental idea of a sliding framework is to diminish floor speed increases to the detriment of shear relocations between the establishment and the upper design. It tends to be achieved by presenting the rubbing.

A couple of studies (Eröz, 2008) and (Sanap & others, 2014) have brought up that little stone work structures can't be disengaged cost really using elastomeric damping. As such, sliding frameworks have become more prudent options to elastomeric base separation frameworks.

مجلة العلوم الإنسانية والتطبيقية - Journal of Humanitarian and Applied Sciences ( رقم الإيداع المحلي 95 / 2020) - (9087 -2706) - (معامل التأثير العربي شهادة رقم: 472 - 2020) كلية الآداب والعلوم قصر الأخيار - جامعة المرقب



Volume 8 – Issue 15



Figure 5: Sliding Base Damping System

# 2.4.2.1 SPHERICAL SLIDING BASE DAMPING SYSTEMS

Base disengagement by and large includes presenting parts which are evenly adaptable to permit sidelong uprooting, yet in an upward direction solid to securely convey gravitational burdens (i.e, static load of design). The flat adaptability builds the time of the construction which brings down top speed increase levels during an occasion. A fixed-base structure (fabricated straightforwardly on the ground) will move with the ground movement and can have broad harm thus. While a structure is detached starting from the earliest stage, on adaptable course or cushions known as base damping, it will just move a bit or not by any stretch during a seismic tremor.

In the circular sliding base disengagement frameworks, the structure is upheld by bearing cushions that have a bended surface and low grinding. During a seismic tremor, the structure is allowed to slide on the course. Since the course have a bended surface, the structure slides both on a level plane and in an upward direction.

As indicated by the (Eröz, 2008), (Sanap & others, 2014), the powers needed to move the construction upwards restricting parallel powers the which would somehow cause structure distortions. Similarly, by changing the range of the orientation bended surface, this property can be used to plan course that likewise protract the construction, normal time of vibration. Lately, the round sliding framework has turned into a broadly acknowledged gadget for seismic separation of designs. The thought is to disconnect the design from ground shaking during areas of strength for the. Seismic separation like the grating pendulum bearing is intended to extend the design's normal period a long way from the predominant recurrence of the ground movement and to scatter the vibration energy during a tremor.

The properties of the sliding surface materials are key for the execution of the disengagement framework. The grinding pendulum bearing comprises of a round tempered steel surface and a slider, covered by a Teflon-based composite material. During a solid ground movement, the slider continues on the circular surface lifting the design and disseminating energy by rubbing between the round surface and the slider. This damping utilizes its surface shape to create the reestablishing force from the pendulum activity of the heaviness of the design on the rubbing pendulum bearing. the ordinary cross segment of rubbing pendulum bearing base damping and the movement of contact pendulum (Eröz, 2008).



Volume 8 – Issue 15	المجلد 8 العدد 15

### 2.4.3 SPRINGS

Steel springs are one more sort of disengagement gadgets. They are not extensively utilized, and their most probable application is hardware detachment. The standard drawback with springs is that most are adaptable in both the vertical and the level headings. The upward adaptability will allow a pitching response. Springs alone have little damping and move irrationally under help loads (Naeim & Others, 1999).



Figure 6: Cross-section of spring

### 2.4.4 THE PURPOSE OF BASE DAMPING

A serious degree of the world is exposed to seismic tremors and individuals expect that underlying specialists will plan the designs with the objective that they can endure the impacts of these quakes. The breeze and seismic tremor are the most dominating burdens that request sidelong strength of a design. Tremor load isn't controllable and planning a design for an endless seismic demand isn't commonsense. The inertial powers caused because of tremor is straightforwardly corresponding to the mass of design and the ground speed increase. Expanding the flexibility of the structure or expanding the versatile strength of the design is the most regular technique for dealing with seismic interest. Engineer needs to expand the ability to guarantee it is higher than the interest. Base detachment adopts a contrary strategy, it expects to decrease the seismic interest as opposed to expanding the limit. Controlling the ground movement is incomprehensible, yet the interest on design can be changed by diminishing the movements being moved from the establishment to the construction.

# 2.5 THE DAMPING DEMAND AND CAPACITY

The earthquakes occur and they are wild occasions . In that sense, it is important to recognize the interest and ensure that the limit of the construction surpasses it. The seismic the causes inactivity powers following up on the structure mass. As the ground speed increases increment, the strength of the structure, the limit, must be expanded to keep away from primary harm (Banovic & others, 2018).

### 2.5.1 DAMPERS UTILIZED IN BASE DAMPING SYSTEMS

Ordinarily involved dampers in base confinement frameworks are recorded underneath, and furthermore.

مجلة العلوم الإنسانية والتطبيقية - Journal of Humanitarian and Applied Sciences

( رقم الإيداع المُحلِّي 95 / 2020) - (308 - 2706) - (معامل التأثير العربي شهادة رقم: 472 - 2020) كلية الآداب والعلوم قصر الأخيار - جـامعة المرقب



Volume 8 – Issue 15

المجلد 8 العدد 15

1) Steel Dampers

- 2) Oil Dampers
- 3) Lead Dampers
- 4) Rubbing Dampers with plate springs



Oil Dampers



Lead Dampers

Steel Dampers



**Rubbing Dampers with plate springs** 

# Figure 7: Dampers utilized in Base Damping Systems

# 2.5.2 ADVANTAGES OF BASE DAMPING

The upsides of base segregation can be recorded as follows:

1-Decrease of the seismic interest on the construction, accordingly diminishing the expense of design.

2-Lesser relocations in the construction during a quake.

3-Improvement in wellbeing of designs

4-Decrease of the harms caused during a tremor. This aides in keeping up with the exhibition of the design after the seismic occasion.



|--|

5-The presentation of construction is improved under seismic burdens.

6-Protection of property.

7-The base separation guarantee that superstructure keeps away from the design by keeping away from plastic distortion and shows versatile way of behaving during and after the excitation of the base.

8-Higher assurance of the non-underlying components of the design

9-Base confinement can be retrofitted to fitting existing designs; nonetheless, an unreasonable number of variables should be thought of.

# 2.5.3 DISADVANTAGES OF BASE DAMPING

The hindrances of base separation can be recorded as follows:

1) Not powerful at tall structures.

2) Improper for structures based on delicate soil.

3) Challenging to successfully execute.

4) It can't be applied part of the way in the designs not at all like other retrofitting.

5) Remittance for huge base removal is required.

### **3.1 RULE OF BASE DAMPING**

The fundamental thought of base damping is to change the way of behaving of the structure so the ground can move without sending these developments into the structure. In an ideal framework, this segment would be all out. By and by, there ought to be a few contact between the structure and the ground (Banovic & others, 2018).

Assuming the tremor has frequencies with high energy that match the normal frequencies of the structure, it will make the structure sway brutally together as one with the quake

recurrence. In any case, on the off chance that the normal recurrence of the structure can be changed to a recurrence that doesn't concur with those of quakes, the structure is less inclined to fizzle. This is precisely exact thing a base damping does.

The base damping diminishes the solidness of the construction and subsequently brings down its normal recurrence. In this condition, the structure's superstructure answer the vibrations as an unbending unit as opposed to resounding with the vibrations. Just put the structure's establishment moves with the ground and the base damping flexes to diminish the transmission of the ground movement to the superstructure. مجلة العلوم الإنسانية والتطبيقية - Journal of Humanitarian and Applied Sciences - رقم الإيداع المحلي 95 / 2020) - (185N: 2706- 9087) - (معامل التأثير العربي شهادة رقم: 472 - 2020) - (مقام الإيداع المحلي 95 / 2020) - كلية الآداب والعلوم قصر الأخيار - جامعة المرقب



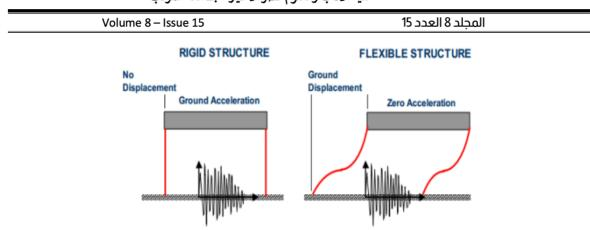


Figure 8: Transmission of ground movement

### **3.2 WHEN TO USE DAMPING**

The straightforward response is the point at which it gives a more compelling and efficient option than different techniques for accommodating seismic tremor security. The principal rule to consider clearly connects with the degree of tremor risk-assuming the plan for quake loads requires strength or specifying that wouldn't in any case be expected for other burden conditions then, at that point, base damping might be suitable. At the point when we assess structures which meet this fundamental rule, the most ideal way to survey whether the design is reasonable for seclusion is to step through a check rundown of things which make damping either pretty much compelling (Banovic & others, 2018).

### **3.2.1 TIME OF THE STRUCTURE**

The most suitable Structure are those with a short normal period, not exactly around 1 second. For structures, that is typically under 10 stories and for adaptable sorts of construction, for example, steel second casings, most likely under 5 stories (Banovic & others, 2018).

useful seclusion frameworks shift the period to the 1.5 to 3.5 second reach. In the event that the Structure is as of now this scope of period, not much advantage will be acquired from detachment, albeit at times, energy dispersal at the base.

### **3.2.2 WEIGHT OF THE STRUCTURE**

Most down to earth segregation frameworks work best with weighty masses. As we will see, to get viable seclusion we want to accomplish a significant stretch of reaction. The period is corresponding to the square base of the mass, M, and contrarily relative to the square foundation of the firmness, K:

To accomplish a given disengaged period, a low mass should be related with a low firmness. Gadgets that are utilized for disengagement don't have a boundless scope of firmness. For instance, elastomeric course need to have a base measurement to guarantee that they stay stable under seismic relocations. This base arrangement size sets a base functional firmness.

Sliding frameworks don't have this limitation thus low weight structures might have the option to be segregated with sliding frameworks.



المجلد 8 العدد 15

In any case, even these tend not to be savvy for light structures for various reasons. No matter what the heaviness of the structure, the uprooting is no different for a given viable period thus the size of the slide plates, the most costly piece of sliding course, is no different for a weighty or a light design. In genuine terms, this typically makes the damping more costly as an extent of first expense for light structures.

There have been frameworks proposed to separate light structures. In any case, the reality stays that there are not many occurrences of fruitful separation of light designs like withdrew private abodes.

# **3.2.3 SUBSOIL CONDITION**

Volume 8 – Issue 15

damping works best on rock and solid soil destinations. The delicate soil has a similar impact to the bowl type conditions referenced above, it will change the seismic waves so there is an expansion in extensive stretch movement contrasted with firm destinations. Delicate soil doesn't block disconnection in itself; nonetheless, the viability will be diminishes (Banovic & others, 2018).

### **3.2.4 SEISMIC CIRCUMSTANCES CAUSING EXTENSIVE STRETCH WAVES**

A few destinations have a movement way from the focal point to the site ;subsequently, the seismic movement has a long intermittent movement. This case most often happens in sedimentary bowls and can cause reverberation in the segregated period range. Detachment might exacerbate the response, worse in these circumstances.

### **3.2.5 CONFIGURATION OF THE STRUCTURE**

The setup of the structure is the main thing to consider assuming the powerful attributes and site conditions are helpful for separation. Base confinement requires a plane of partition, where enormous flat counterbalances happen during the seismic tremor. These relocations (frequently named the "clatter" space) could go from under 100 mm in low and normal seismic zones up to 1 meter or more in high seismic zones close to say the least. Stipend for these removals should be remembered for the plan of the damping system.

For new structures, this isn't by and large an issue however the greatest freedom accessible may force a limitation on the plan of the seclusion framework. It will preclude the retrofit of designs that almost adjoin different designs (Banovic & others, 2018).

### 4.1 CONCLUSION

Building seismic damping is an innovation that shields the construction from the disastrous impacts of a tremor. The seismic damping decouple the design from the beginning furnish it with damping. This decoupling permits the structure to act all the more deftly which works on its reaction to a tremor. The additional damping permits the tremor energy to be consumed by the detachment frameworks and subsequently lessens the energy moved to the design. Seismic detachment is truly accomplished by putting the design on damping. The damping's are along the side adaptable components, yet they can convey the upward heaps of the construction. Since the damping are more adaptable than the construction, the vast majority of the sidelong developments happen in the damping. Accordingly the detached construction encounters less



 Volume 8 – Issue 15
 المجلد 8 العدد 15

 movement and diminished powers. The finishing up comments of this study can be summed

1 • The base seclusion gives two significant plan components to the designs: it decline the seismic burdens the superstructure by an element of 0.30 to 0.80 and controls the dissemination of these diminished sidelong loads between the base and the establishment to then improve the overall economy and effectiveness of the retrofit plans.

2 • The seismic response of the retrofitted structures is essentially diminished in examination with the regular designs, deriving that the base segregation is exceptionally fruitful in retrofitting the current designs.

3 • The elastomeric and sliding frameworks are seen to be viable in retrofitting of the scaffold, building, and different designs. The reactions of seismically, separated spans shows benefits in the segregated heading contrasted with the non-disengaged bearing

4 • The retrofitting work can be finished without preventing or leaving the normal exercises assuming that the construction is retrofitted utilizing base detachment.

### REFERENCES

up as :

[1] Parducci, A., and M. Mezzi. "Economics in Seismic Isolation Options. Expected Benefits Versus Construction Costs." PCEE, Melbourne, Australia (1995).

[2] Amanti, M., Bertolini, G., Chiessi, V., De Nardo, M. T., & Ramasco, M. Guida alla compilazione della scheda frane-Presidenza del Consiglio dei Ministri, Dipartimento per i Servizi tecnici Nazionali-Servizio Geologico, 1996. Pubblicata sul, 7, 36-75.

[3] Nakamura, H. "Preliminary Report on The Great Hanshin Earthquake January 17, 1995." Japan Society of Civil Engineers, 1995.

[4] Cimellaro, Gian Paolo, Ali Zamani Noori, Omar Kammouh, Vesna Terzic, and Stephen A. Mahin. "Pacific earthquake engineering research center." (2016).

[5] Banović, Ivan, Jure Radnić, Nikola Grgić, and Domagoj Matešan. "The use of limestone sand for the seismic base isolation of structures." Advances in Civil Engineering 2018 (2018).

[6] Naeim, Farzad, and James M. Kelly. Design of seismic isolated structures: from theory to practice. John Wiley & Sons, 1999.

[7] Eröz, Murat, and Reginald DesRoches. "Bridge seismic response as a function of the Friction Pendulum System (FPS) modeling assumptions." Engineering Structures 30, no. 11 (2008): 3204-3212.

[8] Sanap, S., P. D. Jadhal, and S. M. Dumne. "Earthquake response mitigation of RC building using friction pendulum system." Am. J. Eng. Res 3, no. 11 (2014): 30-37.

[9] Makris, Nicos. "Seismic isolation: Early history." Earthquake Engineering & Structural Dynamics 48, no. 2 (2019): 269-283.



المجلد 8 العدد 15 المجلد 8 العدد 15

[10] Naeim, Farzad, and James M. Kelly. Design of seismic isolated structures: from theory to practice. John Wiley & Sons, 1999.

[11] Acar, Emre. "Comparison of design specifications for seismically isolated buildings." PhD diss., M. Sc thesis, Middle east technical university, Turkey, 2006.

[12] Taywade, Pallavi Wamanrao, and Madhuri Narayan Savale. "Sustainability of structure using base isolation techniques for seismic protection." International Journal of Innovative Research in Science, Engineering and Technology 4, no. 3 (2015): 1215-1228.